


HELP US UNDERSTAND

THE EFFECTS OF ALCOHOL

ON THE BRAIN

PARTICIPATE IN THIS CUTTING-EDGE RESEARCH



WHO?

CHILDREN & YOUTH **AGED 7-18** WHO WERE EXPOSED TO ALCOHOL DURING PREGNANCY

WHAT DOES IT ENTAIL?


COGNITIVE & BEHAVIOURAL ASSESSMENT, MAGNETIC RESONANCE IMAGING (MRI) SCAN



WHEN?


TIME 1:

~6-9 hr. assessment + MRI scan



TIME 2: 1 year later

online questionnaires



TIME 3: 2 years later

~6-9 hr. assessment + MRI scan

WHERE?
ALBERTA CHILDREN'S HOSPITAL, CALGARY
OR UNIVERSITY OF ALBERTA, EDMONTON





BENEFITS!

SUMMARY OF YOUR CHILD'S COGNITIVE FUNCTION & BEHAVIOUR, AS WELL AS COMPENSATION FOR TIME:

Time 1: \$150, Time 2: \$50, Time 3: \$250



For more information about participating, please scan the QR code to the left or contact **Mercedes Bagshawe** at **brainmri@ucalgary.ca** or by calling **1-403-955-5548.** Thank you for your interest in this project!





http://www.developmentalneuroimaginglab.ca